# ACCESSORIES AND SERVICES SERVICE PEDESTALS

## GENERAL FEATURES

Dimensions	Base, height and width variable depending on the application; heights between 1000mm and 1500mm
Finishing	External finish in anti-corrosive material (pressed plastic, painted aluminum or stainless steel)
Services	Electricity: combinations of single-phase and/or three-phase electrical outlets from 16A to 250A Water: 1/2" to 1" water tap combinations, including hose in appropriate holder
Protection	Equipped with differential switch and circuit breaker per socket for overload prevention
Color	Diversified range and patterns
Manufacturing	CE certified supplier
Accessories and options	Consumption control through analog or digital meters and readers, associated with credit card systems or operation tokens Integration into global infrastructure management systems

## APPLICATIONS

- Fixed structures on land
- Floating pontoons
- Fuel and service docks
- Campgrounds
- Leisure and recreational spaces







## **ACCESSORIES AND SERVICES**

## **MEGA YACHT PEDESTALS**

## **TECHNICAL SPECIFICATIONS**

Structure	Internal chassis in marine aluminum and painted marine aluminum or stainless steel casing
Material	Painted marine aluminum or stainless steel
Power	CEI309 or Marechal sockets between 16A and 600A, single- phase and/or three-phase

Watertightness IP65



# **EV PEDESTALS**

## **TECHNICAL SPECIFICATIONS**

 Painted galvanized steel

 Structure
 Surge protection

 LED lighting
 LED lighting

Manufacturing ISO9001, CE certified supplier

It is also available as a high-speed unit with one or two IECOptional62196 outputs, providing a single or three-phase load between<br/>3.6kW and 22kW



## WALLPOD

## TECHNICAL SPECIFICATIONS

Finishing	Available in a variety of colors
Structure	Non-corrosive material (fiber, stainless steel or aluminum)
Capacity	16amp (3.6kW) or 32amp (7.2 kW)

This unit also provides a 13-amp IP65 socket



LNDLEY



## ACCESSORIES AND SERVICES EMERGENCY PEDESTALS

## TECHNICAL SPECIFICATIONS

Structure	Classic: Galvanized steel internal chasis and aluminum external chasis
	Quantum: Anodized extruded aluminium body

Manufacturing ISO9001, CE certified supplier

**Optional** Life buoy ring, chemical powder fire extinguisher and first aid box, emergency lantern and siren



# **EMERGENCY LADDERS**

## **TECHNICAL SPECIFICATIONS**

Dimensions	Available in various sizes and designs
Structure	Non-corrosive material (fiber, stainless steel or aluminum)
Installation	Various types of jetty ladder attachments, all with stainless steel screws






Edifício MICAL, Estrada de Manique 1896 | 2645-550 Alcabideche (+351) 21 469 2024 | geral@lindley.pt | www.lindley.pt









# ACCESSORIES AND SERVICES CLEATS AND BOLLARDS

#### **TECHNICAL SPECIFICATIONS**


Structure

Cast aluminium

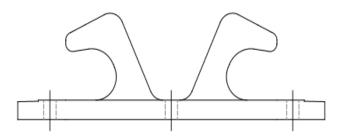
Installation

Fixing by means of stainless steel screwing

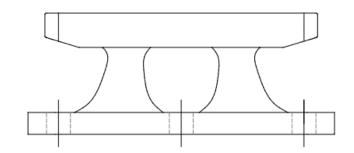
### **3T CLEAT**



## **5T BOLLARD**



## **8T CLEAT**



#### **10T BOLLARD**

